



# Egyptian Free Zone



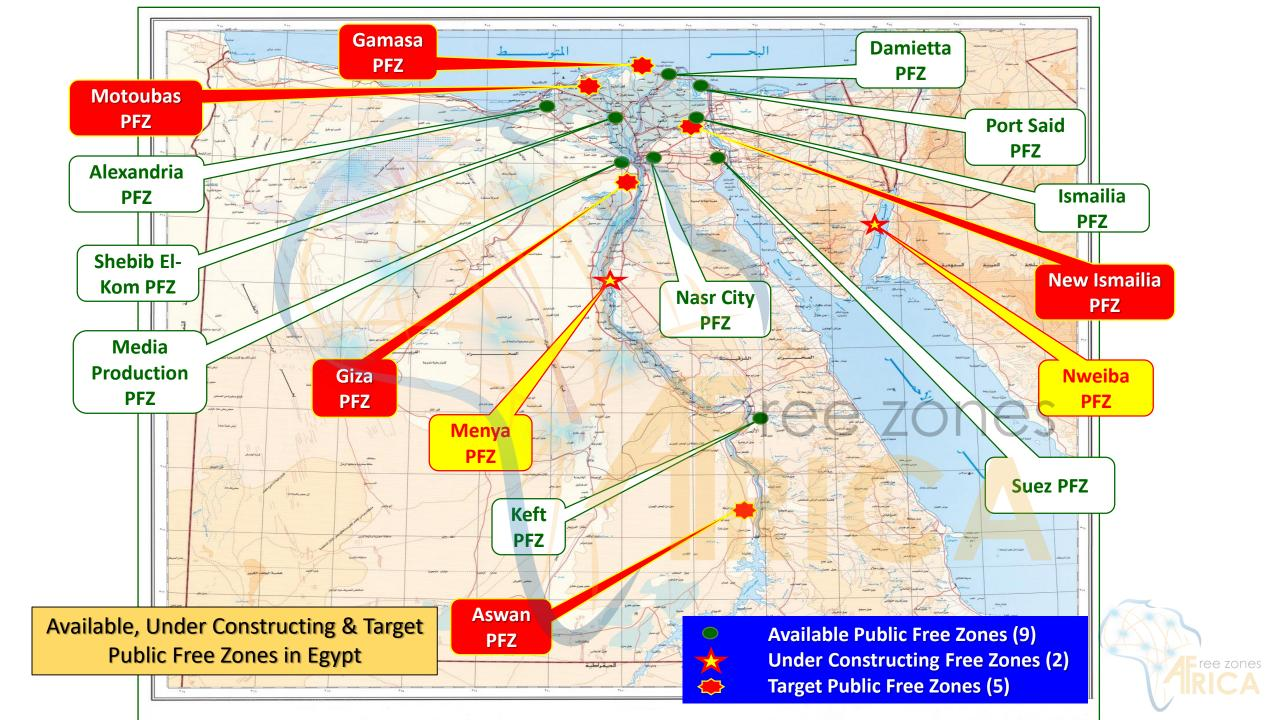














# **Available Public Free Zones – Nasr City - Cairo**





Location: Cairo governorat

Total capacity: 180 Feddans

No. of projects:209

Total invested Capitals: 352 Million \$

Costs of investments:7205Million \$

No. of employed labor: 74151 worker

Industrial activities: Manufacturing soda drinks, Carpet

&rugs, Textile, Ready made garments, Electric circuits for

vehicles

Location Advantages: 20 Km from alex/Dekhila port and

Km from the international coastal road



## **Available Public Free Zones – Amerya - Alexandria**



location: Alexandria governorate-kilo

29 Alex/Cairo desert road

**Total capacity: 1353 Feddans** 

No. of projects:405

Total invested Capitals:3517 Million \$ Costs of investments:9865 Million \$ No. of employed labor: 74151 worker Industrial activities: Manufacturing Textile, Ready made garments, chemical and petroleum industries, electric appliances.


Location Advantages: 20 Km from alex/Dekhila port and Km from the international coastal road







#### **Available Public Free Zones – Port Said**





Location: Portsaid governorate- investment

zone- Elnasr road extention Total capacity: 191 Feddans

No. of projects:83

Total invested Capitals:1028 Million \$ Costs of investments:2429 Million \$ No. of employed labor: 33928 worker



#### **Available Public Free Zones – 3 Free Zones – Suez**





الم<mark>وقع : محافظة السويس- طريق السويس السخنة - أمام محطة كهرباء عتاقة</mark> مص

مساحتها الاجمالية: 290 فدان

عدد المشروعات: 186مشروع

رؤوس الاموال المستثمرة بالمنطقة : 1108مليون دولار

التكاليف الاستثمارية للمشروعات :2900 مليون دولار

عدد العمالة: 9717عامل

Location: Suez-Sukhna road infront of •

Attaka electric station

Total capacity: 290 Feddans.


No. of projects:187.

Total invested Capitals:1120Million \$ Costs of investments:2904 Million \$ •

No. of employed labor: 9717 worker



#### **Available Public Free Zones – Ismailia**





Location: Ismailia / Cairo desert road

Total capacity: 145 Feddans.

No. of projects:90.

Total invested Capitals: 681Million \$• Costs of investments: 1414 Million \$• No. of employed labor: 17021 worker•



## **Available Public Free Zones – Damietta**





Location: Damietta Governorate-east · Damietta port

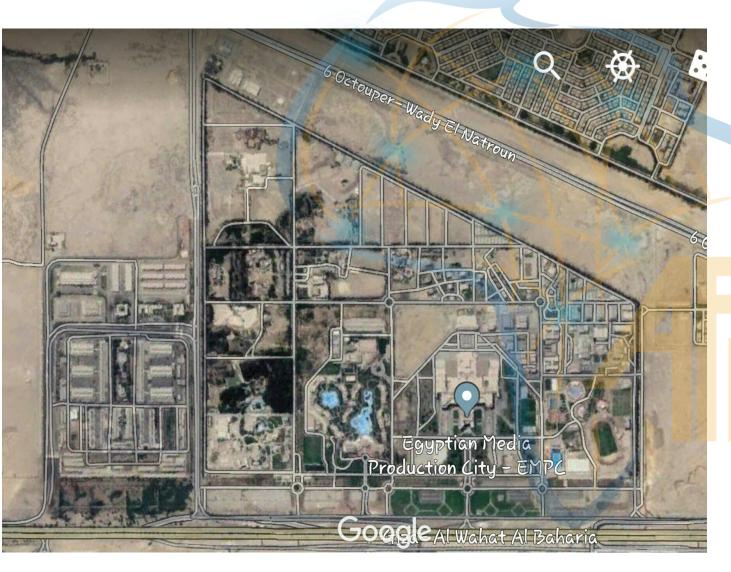
Total capacity: Feddans

No. of projects :

Total invested Capitals: Million \$. Costs of investments: Million \$. No. of employed labor: worker.



#### **Available Public Free Zones – Media Production - Giza**





Location: 6th of October city.

Total capacity: •
No. of projects :70•

Total invested Capitals: 1012Million \$• Costs of investments: 1317 Million \$• No. of employed labor: 7315 worker•



### Available Public Free Zones – Shebin El-Kom - Monofya





Location: Menoufeya govenrate- Atef • elsadat St.


Total capacity: •
No. of projects :•

Total invested Capitals: Million \$• Costs of investments: Million \$• No. of employed labor: worker•



# **Available Public Free Zones – Keft - Qena**





Location: Qena governorate- qeft elqussair road- 7kilo ·

industrial zone of Qeft

Total capacity: • No. of projects :•

Total invested Capitals: Million \$• Costs of investments: Million \$• No. of employed labor: worker•



# **Under Construction Free Zones**

The Supervising Authority	Employment opportunities in thousand	Targeted investments in Million \$	Execution period	No. of projects	Activity	Capacity in feddans	Establishment decision No.	Name	lb.			
Menya governorate												
Gafi	30	2000	Months 15	206	Textile industries	306,7	2018year 9	El Motahra	1			
South Sinai Governorate												
South Sinai Governorate	14	1000	Months14	150	Logistic Services, and SMEs	226,47	2018year 12	Nw <mark>eib</mark> a	2			





## Un der Establishing Public Free Zones – Nweiba – South Sinai







# **Targeted Public Free Zones**

#### Targeted free zones to be constructed for the year 2018/2019

Targeted labor force In thousand	Costs of investment In billion \$	Targeted No. of projects	Capacity / feddans	Activity	Location	Governo rate	
15	1,5	150	212	Textile and food industries	Ismailia	Ismailia	1
19	1	83	124	Engineering & Electronic industries	Dahshour	Giza	2
12,5	1,25	120	150	Textile &food industries	Next to industrial zone in motobas	Kafr El- Sheikh	3
17,5	1,5	175	217	Wood, furniture and food industries	New –Gamasa Mansoura extention	Dekahlia	4
15	1,25	160	187	Mineral & crafts industries	New Aswan	Aswan	5



#### **Contact:**

